

(W3)

 $\langle W2 \rangle$

(W5)

* EGRESS

WINDOW

NOTES LEGEND LIGHTING & VENTILATION

NEW EXTERIOR WALL

SMOKE DETECTOR, HARDWIRED,

INTERCONNECTED W/ BATTERY BACK-UP, 120V CARBON MONOXIDE DETECTOR,

HARDWIRED, (INTERCONNECTED W/ BATTERY BACK-UP, 120V TO SMOKE ALARMS)

EXHAUST FAN 50 CFM (ENERGY STAR, HUMIDISTAT), DUCTED TO TERMINATE TO THE OUTSIDE OF BUILDING, SEE SPEC A-3.2 (WHOLE HOUSE)

BATHROOM & LAUNDRY ROOM EXHAUST

FANS SHALL BE 50 CFM KITCHEN EXHAUST FANS SHALL BE 100

EXTERIOR DOOR FOR AN EMERGENCY EXIT, SILL

HEIGHT NOT MORE THAN 44 INCHES ABOVE THE

FLOOR, 5.7 SQUARE FEET OF OPENABLE AREA, 24

INCHES CLEAR OPENING HEIGHT, 20 INCHES CLEAR

OPENING WIDTH AND SHALL OPEN DIRECTLY INTO A

PUBLIC STREET, ALLEY, YARD OR EXIT COURT.

R310.2.1 AND 310.2.2

*ALL BRANCH CIRCUITS THAT SUPPLY 125 VOLT, SINGLE PHASE, 15 AND 20 AMPHERE OUTLETS INSTALLED IN DWELLING SHALL BE PROTECTED BY AN ARC-FAULT CIRCUIT INTERRUPTER(S), (CEC 210.12) FOR ENTIRE CIRCUIT, NOT JUST THE OUTLETS.

 $(WI) 4'-6" \times 3'-6" \times I = 15.75 \text{ SF}$ $(W2) 3'-0" \times 3'-6" \times 1 = 10.5 \text{ SF}$ $(W3) 2'-0" \times 3'-6" \times 3 = 21 \text{ SF}$ TOTAL AREA = 47.25 SF

NATURAL LIGHT CALCULATION AREA: 376 SF X 8% = 30.08 SF REQ'D TOTAL PROVIDED = 47.25 SF

VENTILATION CALCULATION AREA: 376 SF X 4% = 15.04 SF REQ'DTOTAL PROVIDED = 47.25 SF

 $376 \, \text{SQ FT} / \, 150 = 2.5 \, \text{SQ FT}$ TOTAL REQ'D = 360 SQ IN

ATTIC VENTILATION

PROVIDE : (2) 24" X I 2" DIA. HALF ROUND DORMER VENT. 114 SQ IN X 2 = 228 SQ IN(4) 14" X 6" SQUARE EAVE VENT $50.4 \, \text{SQ IN X 4} = 201.6 \, \text{SQ IN}$ TOTAL PROVIDED = 429.6 SQ IN

AREA CAVITY

ROOF CEILING:

WALL: FLOOR: HEATING & COOLING: WATER HEATER:

BATT INSULATION R-VALUE

R-30 (PROVIDE RADIANT BARRIER FOR ROOF SHEATHING) (0.05 EMMITANCE MIN.)

R-15

DUCTLESS MINI SPLIT (A/C \$ HEATER) NORITZ NR50 OD OR EQUAL .82 UEF, 18,000 - 120,000 BTU/H 0.5 TO 5.0 GPM, SEE SPEC A-3.3 20.5" (H) x 13.8" (W) x 6.7" (D)

THIS DRAWING AND THE DESIGNS, ARRANGEMENTS, DEPICTIONS, IDEAS, AND OTHER INFORMATION CONTAINED HEREIN CONSTITUTE UNPUBLISHED WORK OF NC DESIGN STUDIO AND SHALL REMAIN PROPERTY OF NC DESIGN STUDIO IN PERPETUITY. NO PART THEREOF SHALL BE REPRODUCED, COPIED, DISCLOSED, DISTRIBUTED, SOLD, PUBLISHED, OR OTHERWISE USED IN ANY WAY FOR ANY OTHER PURPOSE WITHOUT THE ADVANCED EXPRESS WRITTEN CONSENT OF NC DESIGN STUDIO. VISUAL CONTACT WITH THE ABOVE DRAWINGS OR ANY PART THEREOF SHALL CONSTITUTE CONCLUSIVE EVIDENCE OF ACCEPTANCE OF THESE RESTRICTIONS.

P.O. BOX 15425 N. HOLLYWOOD. CA 818-564-5834


OO

PROPOSED ADU PLAN

Sheet Number

A-5.1

P.O. BOX 15425



DRAWN BY: NC
CHECKED BY: NC
PROJECT NO.:
DATE:

Sheet Name

THIS DRAWING AND THE DESIGNS, ARRANGEMENTS,

PROPERTY OF NC DESIGN STUDIO IN PERPETUITY. NO

DEPICTIONS, IDEAS, AND OTHER INFORMATION CONTAINED HEREIN CONSTITUTE UNPUBLISHED WORK OF NC DESIGN STUDIO AND SHALL REMAIN

PART THEREOF SHALL BE REPRODUCED, COPIED, DISCLOSED, DISTRIBUTED, SOLD, PUBLISHED, OR OTHERWISE USED IN ANY WAY FOR ANY OTHER

PURPOSE WITHOUT THE ADVANCED EXPRESS

THEREOF SHALL CONSTITUTE CONCLUSIVE

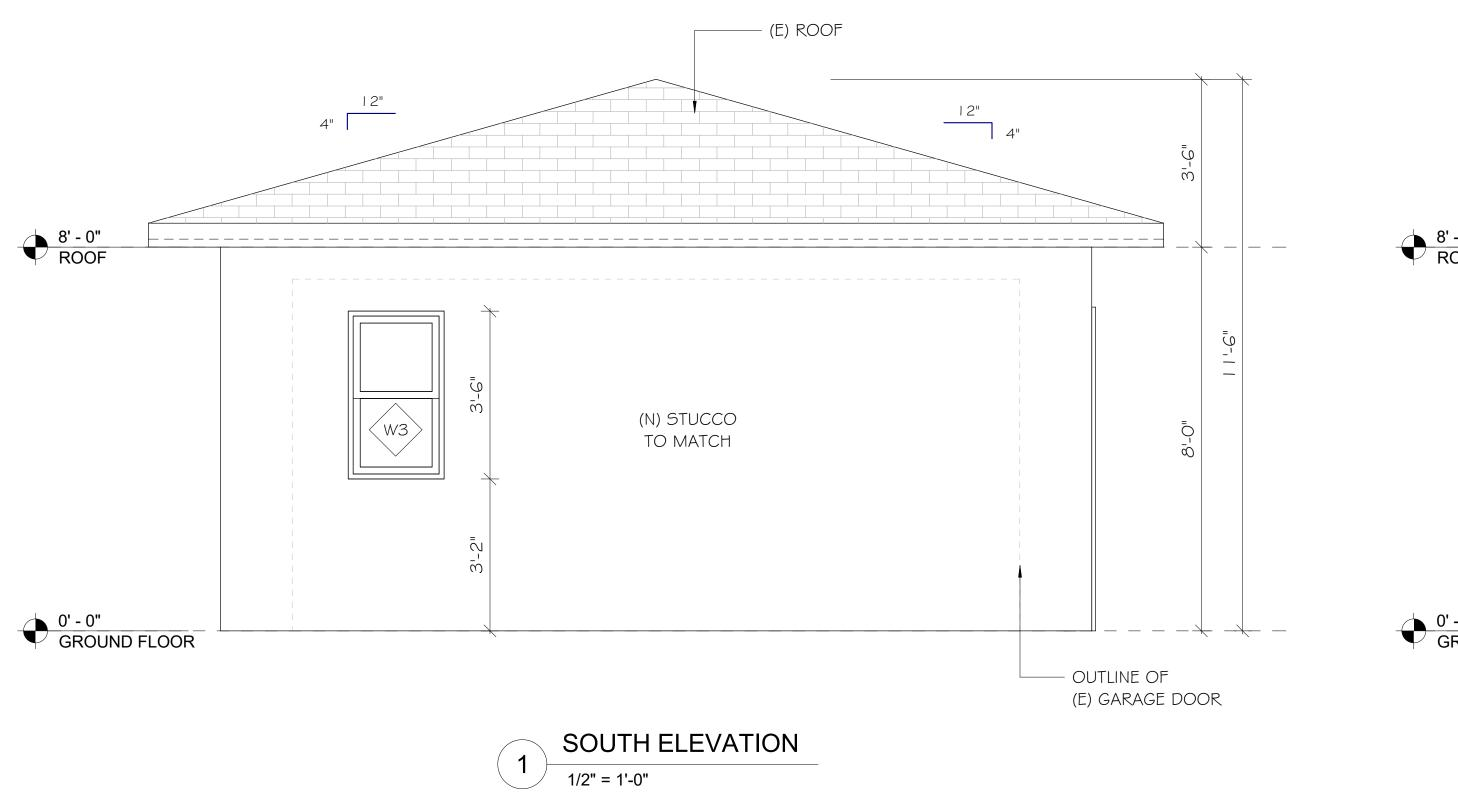
WRITTEN CONSENT OF NC DESIGN STUDIO. VISUAL CONTACT WITH THE ABOVE DRAWINGS OR ANY PART

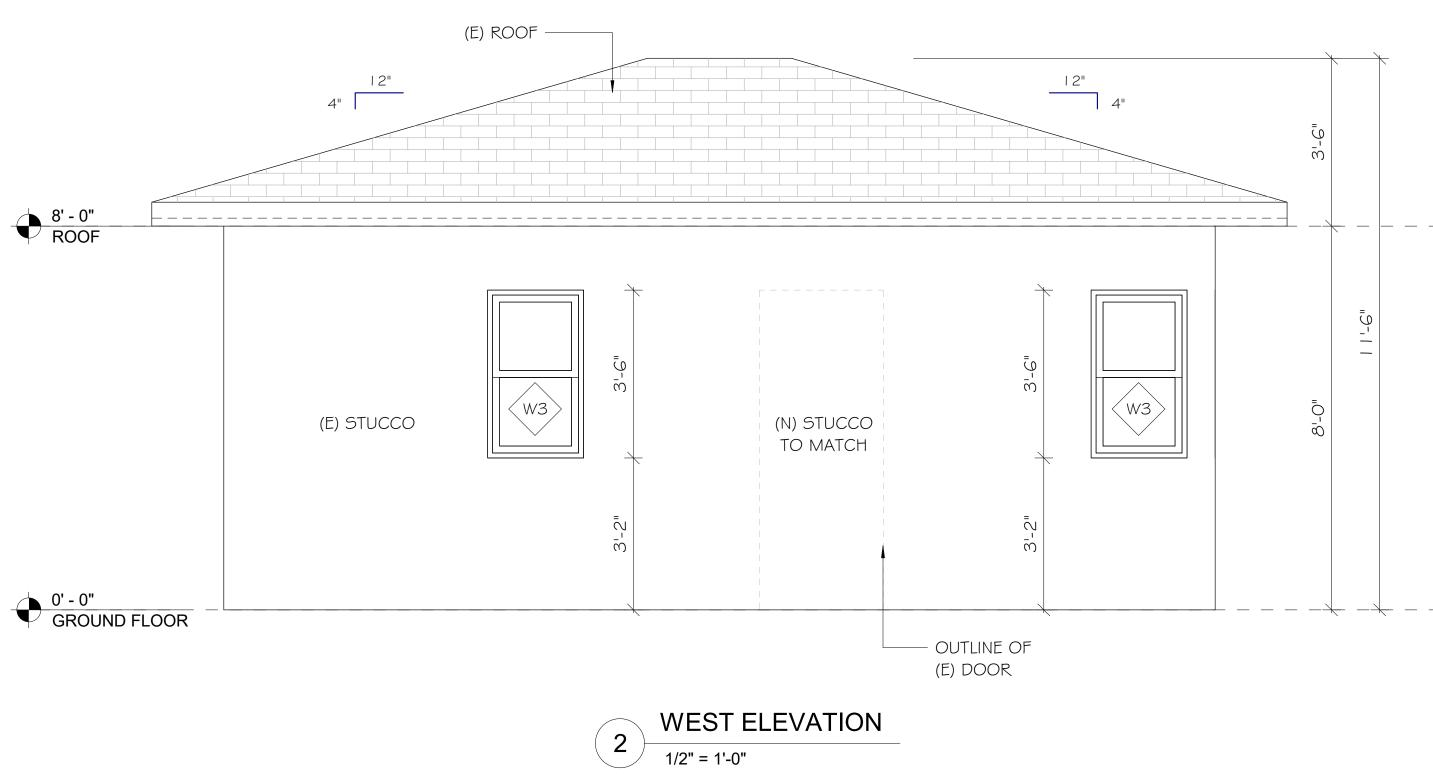
EVIDENCE OF ACCEPTANCE OF THESE RESTRICTIONS.

PROPOSED ELEVATIONS

Sheet Number

A-6





(E) ROOF

4'

ROOF

(E) STUCCO

8'-0"
ROOF

(E) ROOF

(E) ROOF

(E) STUCCO
(F) STUCCO
(

NORTH ELEVATION

0' - 0"
GROUND FLOOR

4 EAST ELEVATION
1/2" = 1'-0"

P.O. BOX 15425 N. HOLLYWOOD. CA 818-564-5834

CONVERT EXISTING DETACHED 2-CA

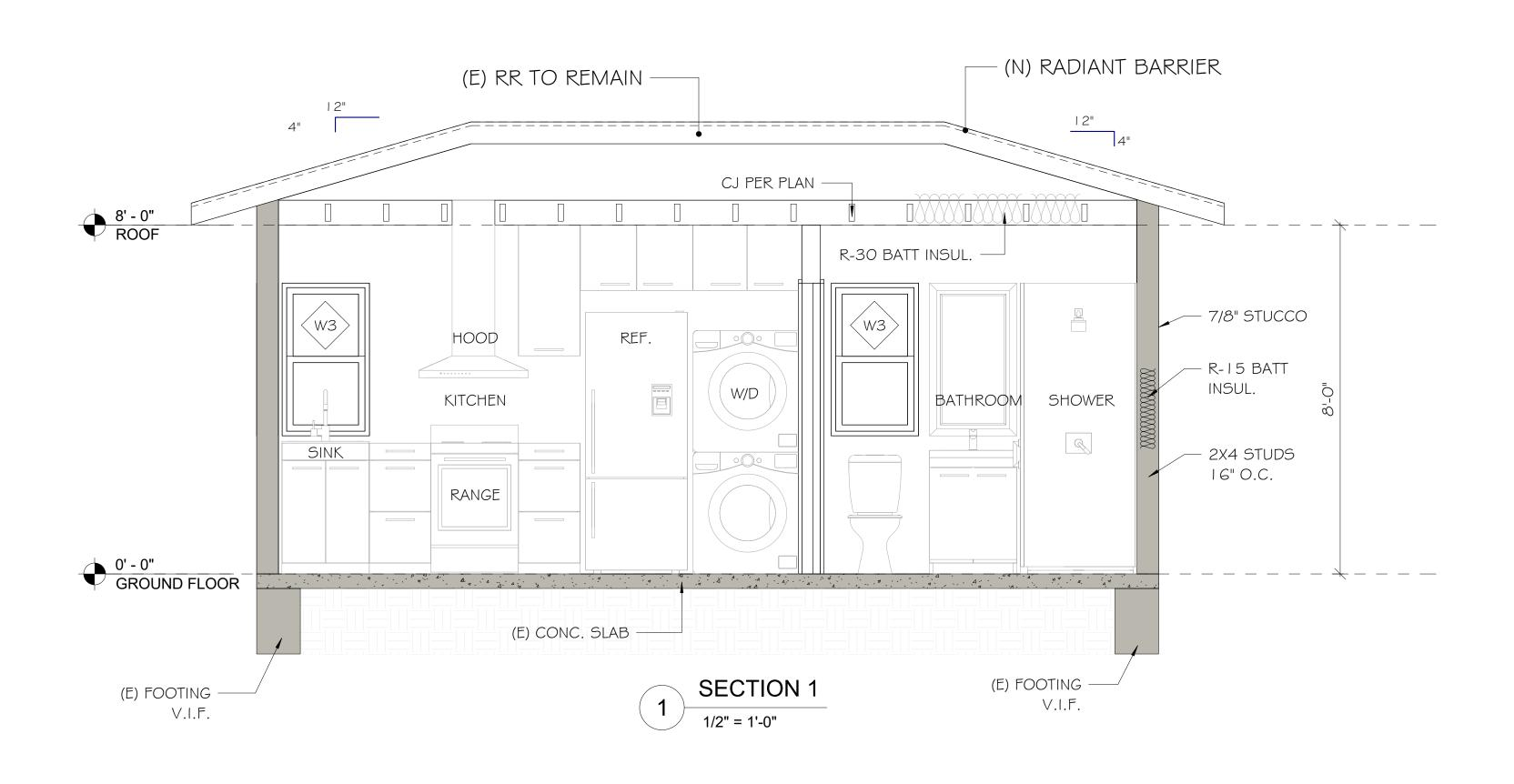
Revisions:

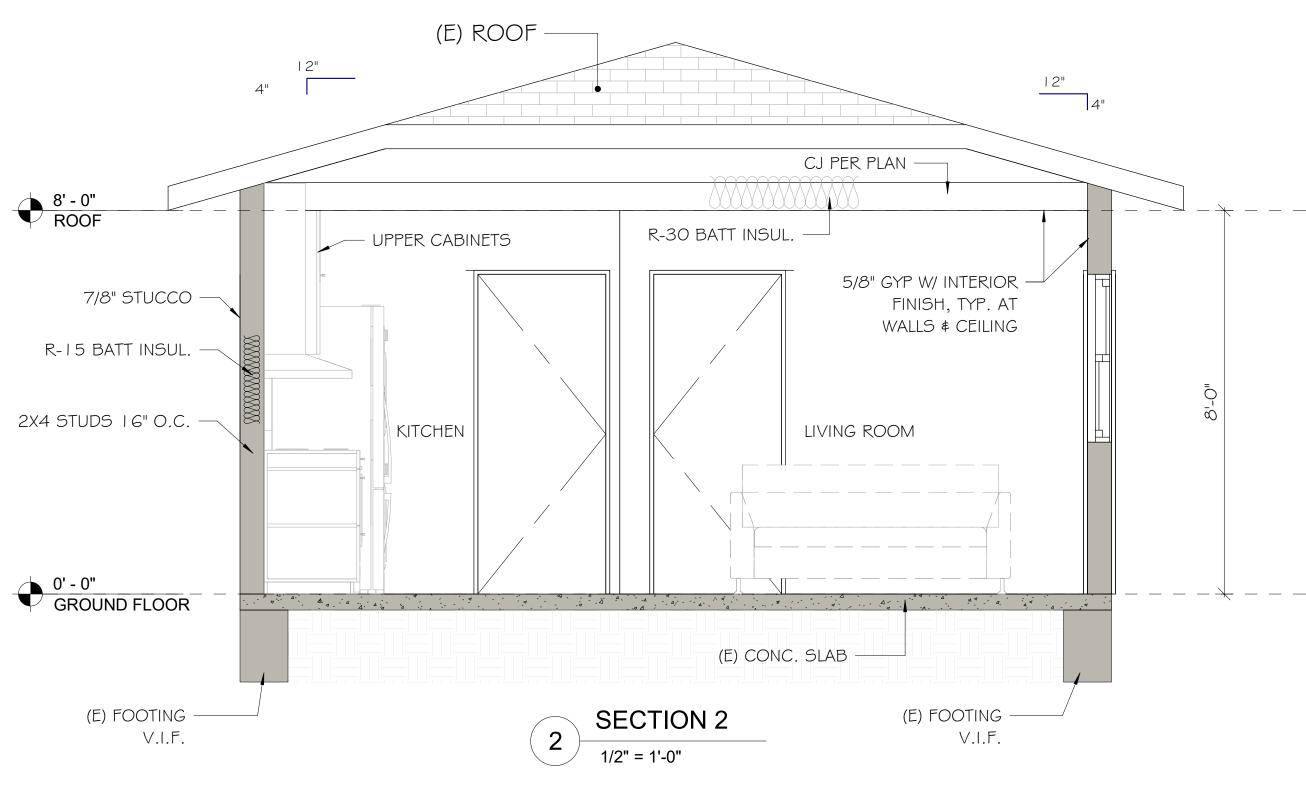
DRAWN BY: NC
CHECKED BY: NC
PROJECT NO.:
DATE:

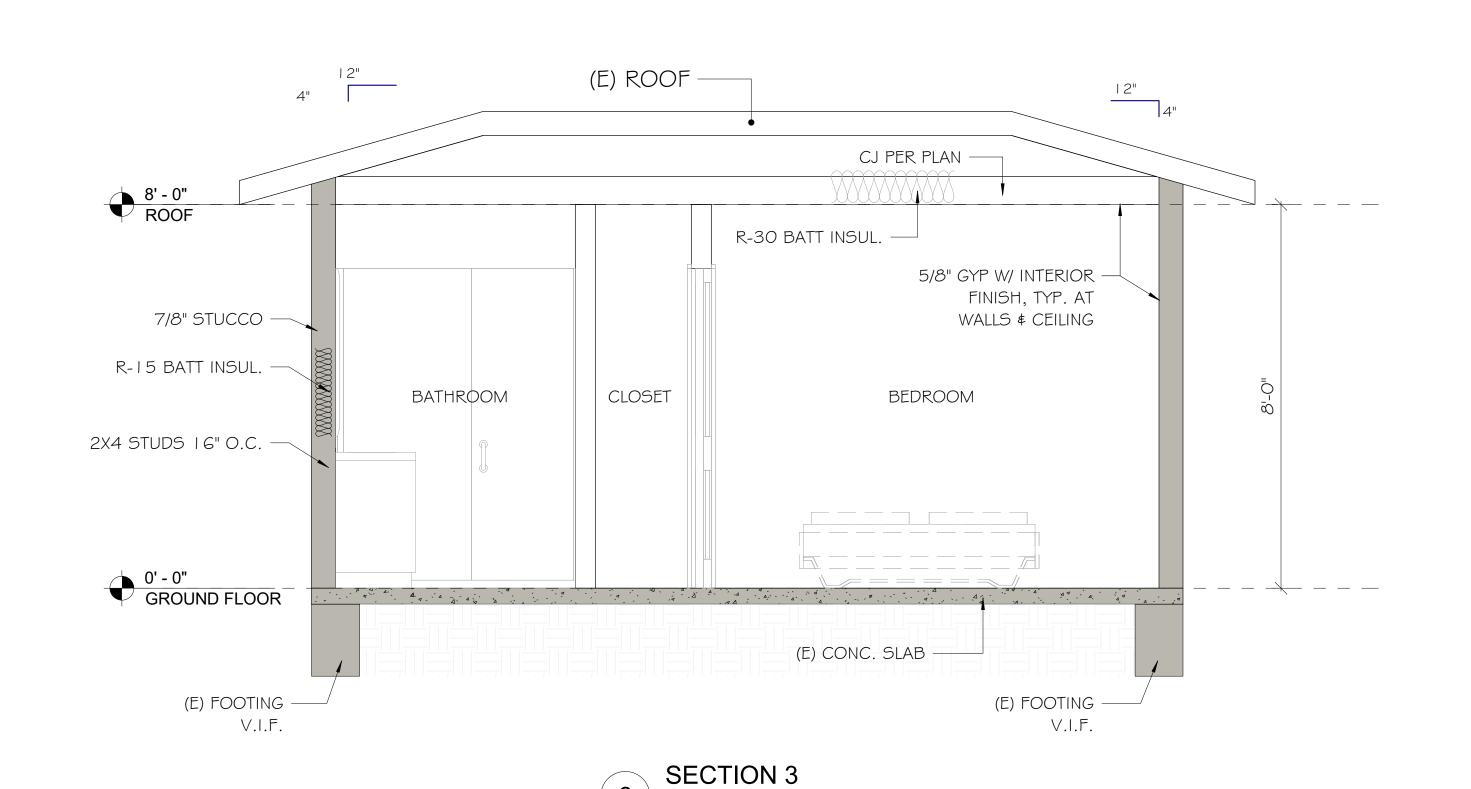
Sheet Name

PROPOSED SECTIONS

Sheet Number
A-7







1/2" = 1'-0"

NOTES:

I. WOOD FRAMING MEMBERS THAT REST ON CONCRETE OR MASONRY EXTERIOR FOUNDATION WALLS AND ARE LESS THAN 8" FROM THE EXPOSED GROUND MUST BE PRESSURE TREATED (CRC R317.1, CBC 2304.12.1.2)

CONTAINED HEREIN CONSTITUTE UNPUBLISHED
WORK OF NC DESIGN STUDIO AND SHALL REMAIN
PROPERTY OF NC DESIGN STUDIO IN PERPETUITY. NO
PART THEREOF SHALL BE REPRODUCED, COPIED,
DISCLOSED, DISTRIBUTED, SOLD, PUBLISHED, OR
OTHERWISE USED IN ANY WAY FOR ANY OTHER
PURPOSE WITHOUT THE ADVANCED EXPRESS
WRITTEN CONSENT OF NC DESIGN STUDIO. VISUAL
CONTACT WITH THE ABOVE DRAWINGS OR ANY PART
THEREOF SHALL CONSTITUTE CONCLUSIVE

EVIDENCE OF ACCEPTANCE OF THESE RESTRICTIONS.

THIS DRAWING AND THE DESIGNS, ARRANGEMENTS,

DEPICTIONS, IDEAS, AND OTHER INFORMATION